

Market Movement from 13th Dec 2021 to 18th Dec 2021.

- NY March ended this week with 107 points weekly gain. On Thursday market gained over 300 points but gave away some gain on Friday.
- US export sales was better but lower than prior week. US export shipment accelerate to 1,40,000 bales, market has taken is as positive sign.
- Indian physical market remained slightly higher following NY future but demand was very slow at higher rate. Gujarat shankar-6 again crossed 66,000 Rs per Candy mark.
- Despite weaker rupee Indian basis are still in positive territory. Indian exporters are not able to find buyer at higher basis.
- Slow arrival till in December did not gives parity to ginners.
- Gujarat arrival is just near 45,000 bales a day with 600 factories running at slow pace.
- Indian rupee remained weak during the week at nearly 76 Rs a USD.
- Hope for some better arrival from next week.



Global

US Weekly Export Sales

- Net UPLAND sales of 286,400 RB for 2021/2022 were down 25 percent from the previous week, but up 5 percent from the prior 4-week average.
- Increases were primarily for China (1,01,700 RB, including 4,400 RB switched from Vietnam), Pakistan (52,200 RB), Bangladesh (35,900 RB, including decreases of 100 RB), Turkey (22,000 RB, including 4,400 RB switched from Vietnam and decreases of 2,200 RB), and Vietnam (21,700 RB, including 900 RB switched from South Korea).
- Net UPLAND sales of 56,300 RB for 2022/2023 were reported for Bangladesh (22,000 RB), Turkey (13,200 RB), Pakistan (11,000 RB), China (6,600 RB), and Mexico (3,500 RB).

US Export Sales	09-Dec-2021			
Marketing Year 2021-22				
Upland Gross Sales	2,91,400			
Cancellation	5,000			
Net Upland Sales	2,86,400			
PIMA Gross Sales	2,000			
Cancellation	1,300			
Net PIMA Sales	700			
Total Gross Sales	2,93,400			
Total Cancellation	6,300			
Total Net Sales	2,87,100			
Shipme	ents			
UPLAND	1,31,500			
PIMA	8,500			
Total Shipment	1,40,000			
Marketing Yes	ar 2022-23			
Net Upland Sales	56,300			
Net PIMA Sales	0			
Total Net Sales	56,300			
All Figures in US	Running Bale			

- Exports of 1,31,500 RB were up 15 percent from the previous week and 46 percent from the prior 4-week average.
- The destinations were primarily to China (41,100 RB), Vietnam (22,900 RB), Mexico (20,300 RB), Turkey (14,000 RB), and Pakistan (6,000 RB).
- Net sales of Pima totaling 700 RB a marketing year low were down 90 percent from the previous week and 95 percent from the prior 4-week average.
- Increases primarily for Egypt (900 RB), Thailand (400 RB), unknown destinations (400 RB), and Honduras (200 RB), were offset by reductions for Pakistan (1,300 RB).
- Exports of 8,500 RB were down 3 percent from the previous week, but up 42 percent from the prior 4-week average.
- The destinations were primarily to Peru (3,500 RB), India (2,200 RB), Turkey (1,100 RB), China (900 RB), and Bahrain (300 RB).



WEEKLY REPORT 18-Dec-2021

Gujarat Spot Rate Weekly Changes						
Variety Staple Mic.		Mic.	11-12-21	18-12-21	Change W/W	Change (in Per.) W/W
Shankar 6	29 mm	3.8	64,450	66,300	1,850	2.79%
V-797	V-797 13 % Trash		36,100	38,100	2,000	5.25%
MCX Spot Rate		31,010	31,940	930	2.91%	
USD-INR Exch	ange		75.16	76.08	0.92	1.21%

Average Rate of Last week							
Variety		Mic.	Price Range				
	Staple Length		Low	High	Average Of 6 Days		
Shankar 6	29	3.8	65,350	66,300	65,825		
Shankar 6	28.5	3.7	No Quote	No Quote	No Quote		
Shankar 6	28	3.6	No Quote	No Quote	No Quote		
Shankar 6	27	3.2	No Quote	No Quote	No Quote		
Shankar 6	26	3.0	No Quote	No Quote	No Quote		
V-797 13% Trash			37,100	38,100	37,500		
MCX Spot Rate			31,610	31,940	31,748		
USD Exchange Rate			75.76	76.23	76.02		

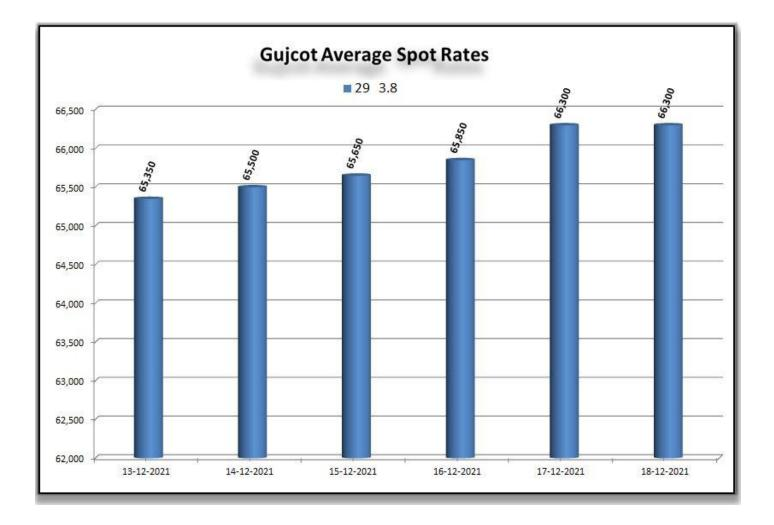
Rate Of Last Week						
Date	29 3.8	V-797	MCX Spot Rate	USD-INR Exchange		
13-12-2021	65,350	37,100	31,610	75.76		
14-12-2021	65,500	37,350	31,640	75.86		
15-12-2021	65,650	37,400	31,630	76.23		
16-12-2021	65,850	37,400	31,730	76.08		
17-12-2021	66,300	37,650	31,940	76.08		
18-12-2021	66,300	38,100	31,940	76.08		

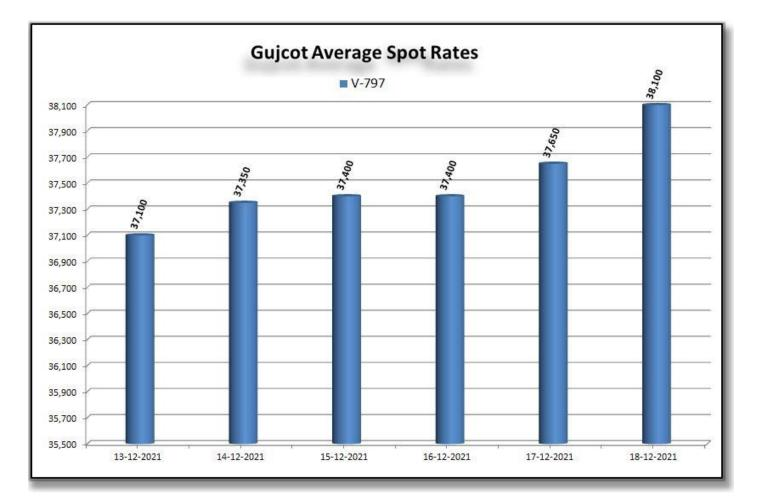


GUJCOT TRADE ASSOCIATION

WEEKLY REPORT

18-Dec-2021

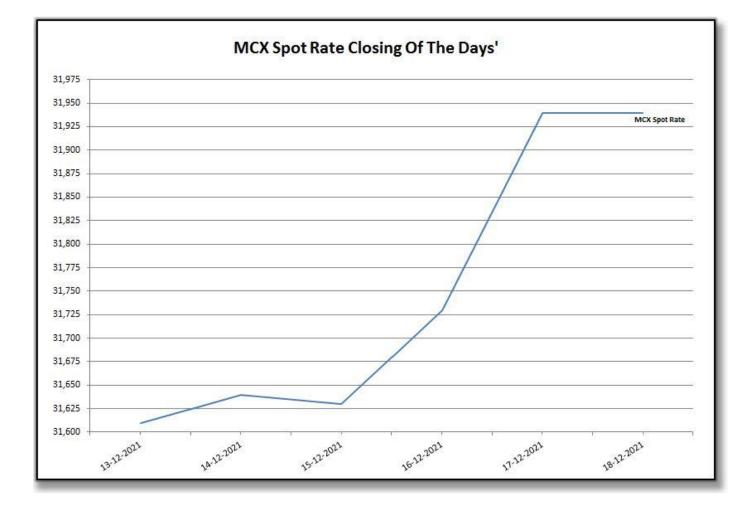


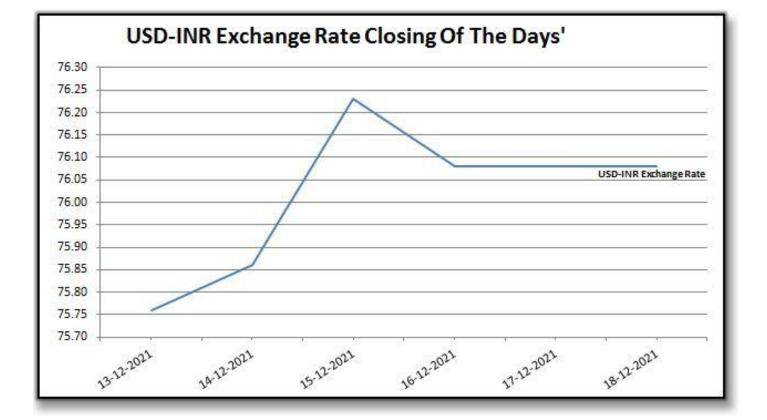




WEEKLY REPORT

18-Dec-2021

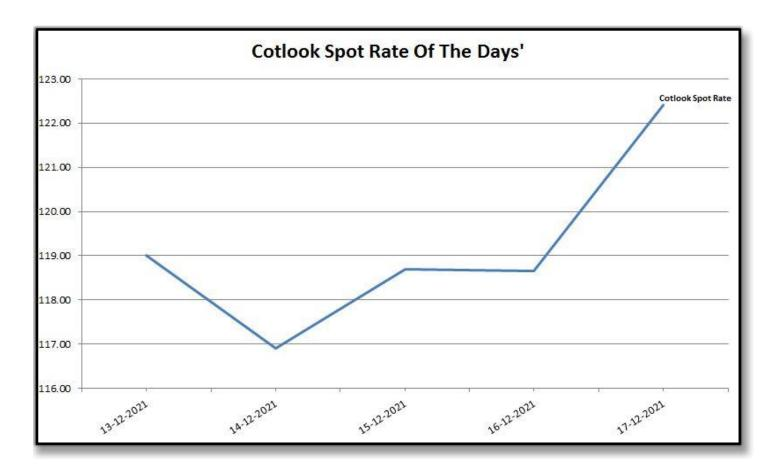


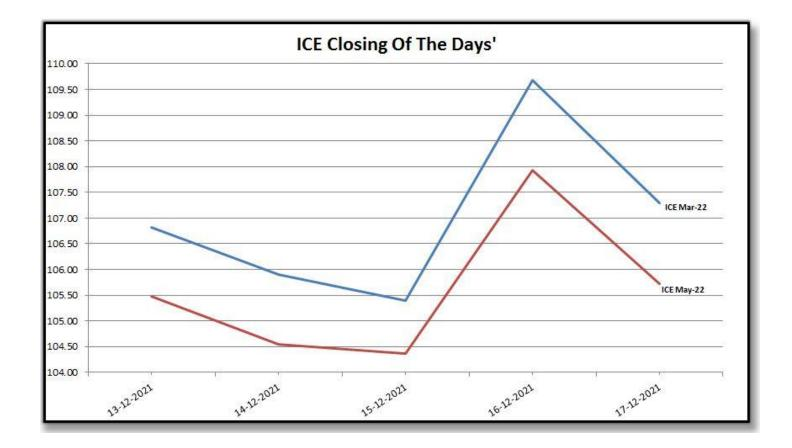


Gujaral

WEEKLY REPORT 18-Dec-2021

Foreign Indices					
	Cotlook	ICE			
Date	Spot Rate	Mar-22	May-22		
13-12-2021	119.00	106.81	105.48		
14-12-2021	116.90	105.90	104.55		
15-12-2021	118.70	105.39	104.37		
16-12-2021	118.65	109.68	107.93		
17-12-2021	122.40	107.30	105.73		



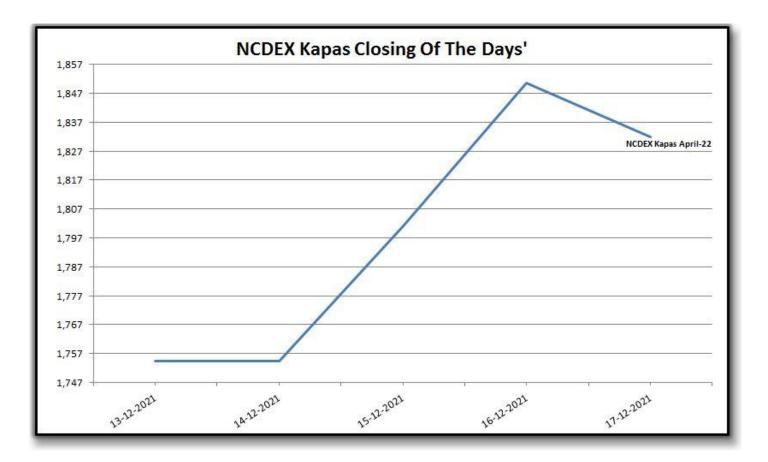


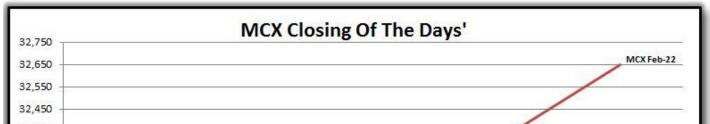
www.gujcot.com

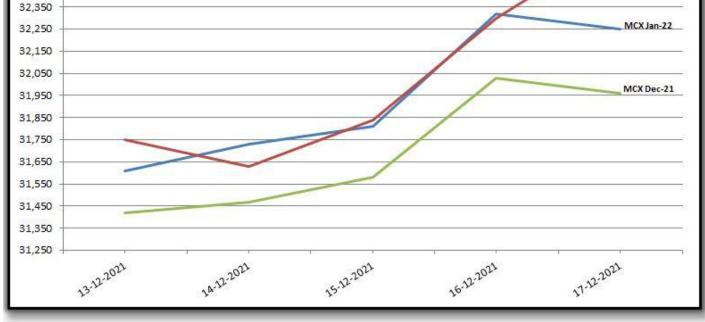
Supervisional States of the second se

WEEKLY REPORT 18-Dec-2021

Indian Indices						
	NCDEX Kapas					
Date	April	Nov-21	Dec-21	Jan-22		
13-12-2021	1754.50	31,420	31,610	31,750		
14-12-2021	1754.50	31,470	31,730	31,630		
15-12-2021	1801.00	31,580	31,810	31,840		
16-12-2021	1850.50	32,030	32,320	32,300		
17-12-2021	1832.00	31,960	32,250	32,650		





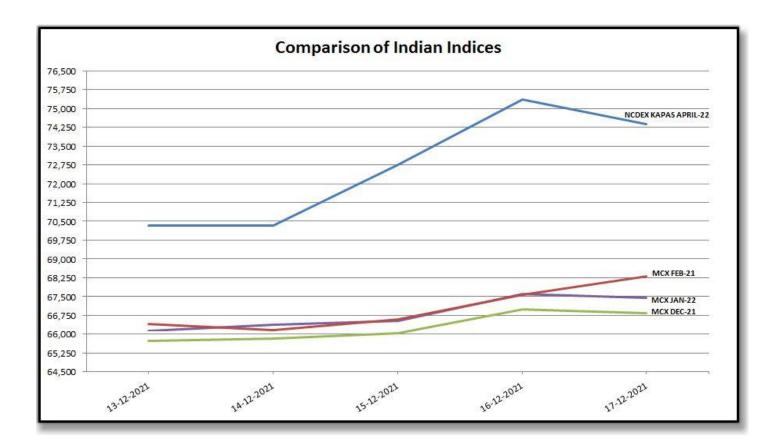


www.gujcot.com



Indian Indices in Candy Rate						
NCDEX Kapas						
April	Aug-21	Oct-21	Nov-21			
70,336	65,721	66,119	66,411			
70,336	65,826	66,370	66,160			
72,767	66,056	66,537	66,600			
75,356	66,997	67,604	67,562			
74,388	66,851	67,457	68,294			
	NCDEX Kapas April 70,336 70,336 72,767 75,356	NCDEX Kapas Aug-21 70,336 65,721 70,336 65,826 72,767 66,056 75,356 66,997	NCDEX Kapas MCX April Aug-21 Oct-21 70,336 65,721 66,119 70,336 65,826 66,370 72,767 66,056 66,537 75,356 66,997 67,604			

Remark :- For NCDEX Kapas we have taken seed rate 700/20 Kg to convert in Candy.

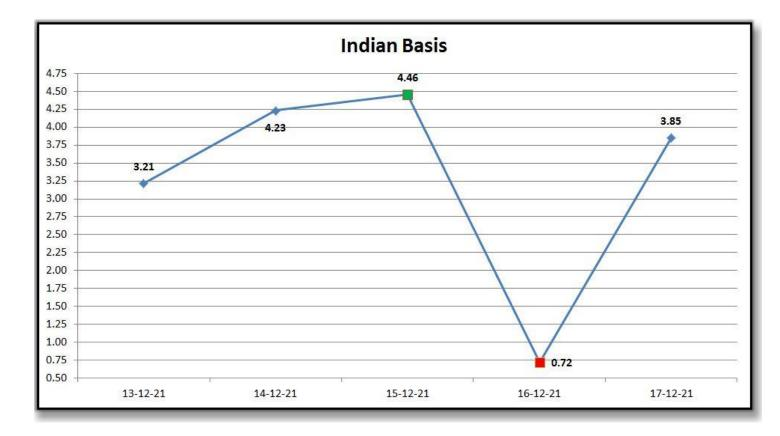




GUJCOT TRADE ASSOCIATION

WEEKLY REPORT 18-Dec-2021

Indian Basis						
DATE	29 MM	USD-INR	CENTS/LB	ICE MAR	BASIS	
13-12-21	65,350	75.76	110.02	106.81	3.21	
14-12-21	65,500	75.86	110.13	105.90	4.23	
15-12-21	65,650	76.23	109.85	105.39	4.46	
16-12-21	65,850	76.08	110.40	109.68	0.72	
17-12-21	66,300	76.08	111.15	107.30	3.85	





WEEKLY REPORT 18-Dec-2021

IN THE WEEK AHEAD

- Friday at 2:30 p.m. Central Commitments of Traders
- Monday at 3:00 p.m. Central Crop Progress and Condition
- Thursday at 7:30 a.m. Central Export Sales Report
- Thursday at 11:00 a.m. Central WASDE
- Thursday at 11:00 a.m. Central Crop Production
- Thursday at 2:30 p.m. Central Cotton-On-Call

One stop solution for all cotton related reports and information.

Visit <u>https://www.gujcot.com</u>. It's updated every day in real time.

You can view

- Gujarat Daily Spot Rate at 5:30 pm and Historical Data
- Gujarat Latest Pressing Report and Historical Data
- Daily Weather Report
- Cotton Advisory Board Balance sheet and Area, Production, Yield reports from cotton season 1991-1992 to 2017-2018 estimate available from Menu->Reports
- All Historical Gujcot Weekly Reports Menu->Reports
- All India Cotton Sowing data
- Gujarat Cotton Sowing District wise Report
- US Export Sales Report
- US Crop Progress Report
- China Cotton Auction Update
- International Cotton Indices and Spot Rates.
- USDA WASDE Report
- ICE Cotton On Call Report
- And All other National & International reports and upcoming events

Report Sponsors:

Click on Sponsor's Logo to visit Sponsor's Website





Dharmdeep Commodities Pvt. Ltd.

Report prepared by

Milan Rajpara

Manager

Gujcot Trade Association